Cobham Antenna Systems


Microwave Antennas

Specialist Antenna Design and Manufacture

Capabilities

The most important thing we build is trust



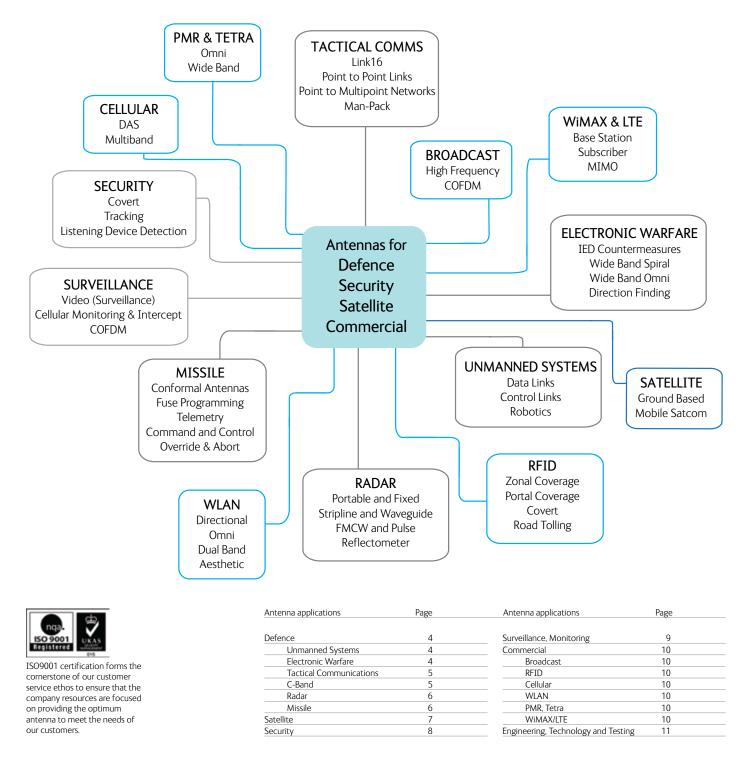


Cobham Antenna Systems Microwave Antennas

British manufacturer - part of the antenna construction laboratory



Specialists in the design, engineering and manufacture of microwave antennas





FMCW radar antenna array



Omni antenna for Swedish Space Corporation scientific experiment



A summary of the main applications for which our antennas can be used is contained in this leaflet.

We constantly develop antennas for new and emerging markets and applications. If you cannot see what you need, please contact us.

With more than 1000 antenna designs available, our flat panel, sector, omni, hemi omni and ultra wideband antennas are used in locations as diverse as UAVs, helicopters, aircraft, missiles, race cars, railway systems, TV cameras, weather buoys and satellites.

Applications include WLAN, Link16, Surveillance, Telemetry, Electronic News Gathering, WiMAX, Common Data Links and Radar.

The company's production, development and testing facilities are based in one UK location which ensures fast transition from design to production.

Our antennas are supplied to some of the largest organisations and companies worldwide, with over 60% exported.

All antennas are tested throughout development to ensure they meet quoted specifications and comply with relevant legislation.

Environmental testing can be carried out to recognised standards.

- Our reputation is based on our customer focused design, supplying high performance antennas from 100MHz to 40GHz
- Proven expertise in all aspects of RF performance
- More than 1000 antenna designs
- Appropriate mechanical design to meet the specified environment
- Approved supplier to international defence organisations
- Mil standard qualification is available
- ISO9001 certification

European Antennas Ltd (formed in 1991) trading as Cobham Antenna Systems, Microwave Antennas, part of Cobham plc since 1999.

Engineering

Combining comprehensive knowledge and experience with the latest software design tools, the engineering team design antennas with optimised RF performance to meet customer's specific requirements.

Sales

Our experienced sales team has an understanding of applications in a wide range of markets which, when combined with their significant technical knowledge ensures that customers are offered the right products for their exact needs.

Catalogue

Our catalogue includes a wide range of antennas including high gain, multi-layer printed circuit arrays, directional, sector, ultra wideband spirals, collinear omnis and multi-octave bicones in various off-the-shelf designs.

Single UK location

Located in a single centre of excellence for the design, test and manufacture of antennas.











Defence



Airborne or Ground

based platforms

Control Data Link

Robotics

Remote controlled bomb disposal



Unmanned Airborne Systems

Unmanned Systems provide operational functions for airborne and remote ground surveillance, video transmission, border patrol and tactical systems. In all cases uninterrupted communication to the control centre is vital.

Competing performance and cost criteria are an important consideration when selecting the antenna. Standard, cost-effective, entry-level, high performance antennas are available that are already used on Unmanned Systems in extreme environments.

The correct antenna is critical to ensure system performance, battery-life and transmission range. Included in our range are:

- High gain collinear, vertically polarised, omni antennas installed in aerodynamic structures
- Common Data Link (CDL) Ku-band omni antennas have circular polarisation and up to 4dBiC gain
- Spiral antennas, phase and amplitude matched, for direction finding
- Directional antennas for communication between airborne towed target and the towing aircraft

Ground Control Centre Antennas

Antennas are available for both the control centre and remote platform. The ground based antenna normally provides the high gain part of the link and could be an omni, sector or directional antenna. A high gain directional antenna is likely to require a two-axis steering system. A less



complex but compact multi-sector antenna array provides intermediate range coverage and can be used for quick deployment, tactical applications.

Brochure available on Unmanned Airborne Systems antennas

SBA-38/919 Blade 3.80-4.00GHz

SBA-900/1249 Blade 0.90-0.93GHz

SA9-120-1.3V/1445 Sector, 9dBi, 120° 1.20-1.45GHz_

Electronic Warfare

IED Countermeasures

Having detected RF signals which are associated with threats (missile radar or IED), one of the possible evasive actions is to deny use of the RF spectrum by countering (jamming) with appropriate levels (10 to 100 Watts) of microwave energy at the same frequencies.

If the direction of the threat is known a directional high power, high gain antenna would be most appropriate. If the direction is unknown then an omni antenna would provide 360° blanket coverage.

Ultra Wideband 100MHz to 18GHz

Directional Planar Spiral

Omni-Directional High Power

Direction Finding



XPO2V-2.0-18.0/1397 (2 to 18GHz) (LEFT) and XPO2V-0.8-6.0GF/1441 (0.8to 6GHz)

As RF sources and amplifiers used for jamming are developed to cover wider bands at higher power, it is important that appropriate antennas are developed in parallel. The antennas must be wide-open, covering all specified bands without

tuning. For omni antennas peak gain must be on the horizon at all frequencies, they must be small enough to be used by foot soldiers and rugged for vehicle applications, with high efficiency to extend battery life.


We have a portfolio of ultra wideband omni and directional planar spiral antennas in the range 100MHz to 18GHz covering all of the bands in which high power amplifiers currently operate.

High Power Planar Spiral Antennas

The reflector-backed spiral has no absorber to can handle up to 100Watts, fully efficiently, with up to 8dBi peak gain, giving an impressive level of EIRP for Countermeasures. The reflector-spiral antenna provides circular polarisation which can have benefits where the polarisation of the threat signal is unknown.

XPO2V-1650-3000/1354 Omni UWB 1.65-3.00GHz

4 XPO2V-1.0-6.0/1442 Omni UWB 1.00-6.00GHz



Two PSA0218L/1333 phase matched cavity-backed spirals 2.0 - 18.0GHz





Defence

Link16 antennas



Link16

JTIDS

JTRS

MIDS

Body-Worn

Networks

Common Data Link

Point to Point Links

Point to Multipoint

Omni antennas armoured vehic



Tactical Communications

Antennas for tactical communications cover a wide variety of systems that are used by convoys, airborne vehicles, soldiers and control centres.

Link16

The Link16 protocol uses frequency bands that cover 960-1215MHz. Our range of extended performance broadband omni antennas has been designed for use in Link16 terrestrial and naval systems communicating with airborne platforms. All Link16 antennas are rugged, designed for extremes of weather and temperature, and have been tested under theatre conditions without affecting the performance or inhibiting mission requirements.

Extended range and operation can be achieved by using sector antennas in a diversity application.

Battlefield Communications

DPA2-2.3V/1611

2.28-2.55GHz

Body-Worn

Reliable radio communications are crucial in theatre. Slim, light weight man-pack/bodyworn antennas are designed to provide an improved signal pattern for a greater all round coverage. A further benefit is provided by circular polarisation that alleviates the problem of polarisation mismatch when soldiers are in different orientations with respect to each other. These antennas have the added advantage of being less intrusive and more comfortable for the wearer.

XPO3V-500-1300/034

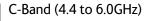
Omni

0.50-1.30GHz



Brochure available for Link16 antennas

XV04-960-1215/1425 Omni 0.96-1.21GHz



Directional

A directional antenna radiates in one direction providing gain from 7dBi to 26dBi, depending on the size of the antenna. They are usually slim flat panels with a discreet profile and may be mounted on a wall or mast and painted to blend in with the surroundings.

Low wind loading and robust construction allow our antennas to be used in demanding environments.

Omni-Directional

Our tough omni antennas are rugged enough for deployment on all types of vehicles as well as fixed installations with spring mount options.

Sector and Multi-Sector Antennas for Base Stations

Sector antennas are normally used as base stations. They have narrow elevation beams and can be designed with null-fill, electrical downtilt and sidelobe suppression. Clearly defined, wide, azimuth coverage ranges from 30° to 210° in the horizontal plane with profiled vertical coverage.

Multi-sector arrays provide high gain, wide area coverage and are contained in a single radome.



SA17-60-4.7V/1419

Sector

4.40-5.00GHz

MSA6-15-46L/879 Multi-Sector Antenna with 5 sectors and 1 overhead, with and without radome.

Brochure available for C-Band antennas

VOA8-47/1170 Omni 4.40-5.00GHz



FPA21-10A-47R/591 Directional 4.40-4.85GHz



Fixed and Mobile

Data Links

Telemetry

WLAN

Military and Security

Video and Voice Links

5

Defence

MARK Resources HSTAT High Speed Target Acquisition and Tracking radar system



Conformal antennas for missiles



Radar

There are a wide variety of radar systems operating across the RF spectrum and they all work on the principle of a high power pulse or CW transmitted RF signal being reflected from the 'target' and usually being received by the same (or nearby) antenna. Portable and Fixed

Stripline and Waveguide FMCW

Pulse

Cobham Antenna Systems, Microwave Antennas has developed antennas for radar in Stripline and Waveguide for CW Doppler, FMCW, fixed beam pulse, and reflectometer arrays.

The antenna characteristics are critical to the system performance in order to resolve the target image.

Sophisticated modelling techniques combined with 20 years of experience in the design of microwave antennas will provide customers with an efficient, reliable antenna that meets their exact requirements. The company's near-field spherical anechoic test chamber supplies accurate patterns and 3-D images to demonstrate compliance with customers' specifications.

Brochure available for antennas designed for



32 off panel antennas on CW Doppler Radar System for BAE Systems

FPA29-105V/1246 Directional

X-Band, Directional antenna for radar

.







Antennas can be conformal to avoid compromising aerodynamics

Fuse Programming Ground and Airborne Telemetry Command and Control Override and Abort

Conformal Antennas

Conformal 'wrap-around' telemetry antenna for missile



An S-band antenna (2.3GHz, 20MHz bandwidth) has been developed to transmit telemetry data from a missile.

Other types include patch and omni antenna that may be integrated into fins and wingtips.



SBA-2.3V/1470 Blade 2.00-2.50GHz HDA-1275/1148 Blade 1.20-1.35GHz





Satellite

Satellite image of the fires raging across California taken by UK-DMC satellite, which carries the nadir antenna for a GPS reflectometry experiment



Positioning TROLL - high gain directional antennas provide Inmarsat data links for differential GPS. Photograph courtesy of Shell Norske



Satellite

Fixed installations

High gain directional antennas can be pointed at the correct azimuth and elevation angles so that peak gain is directed towards the satellite for fixed installations. They can be located anywhere within the satellite footprint.

Suitable for SCADA applications.

Satellite/GPS integrated antennas for use with Thuraya satphone and SM2500 module

A choice of antennas provides connectivity within Thuraya satellite coverage, used for land mobile and fixed installations.

Integral active GPS antenna for fast GPS acquisition and ease of installation.

Rugged, light weight, fully sealed.

Ground Based and Mobile Satcom

Inmarsat

Surrey Satellite Technology Ltd

Directional antennas for Meteosat

Iridium

Passive and Active GPS antennas

Thuraya

1.52 to 1.66GHz



HOA2-159L/GPS/1486

Mobile/Portable

Passive vehicle antenna for low elevation. Suitable for mobile applications. Hemi omni antenna, HOA2-159L-GPS/1548 mounted on vehicle in Australia. Photograph courtesy of Optus.

HOA2-1.6L/1404 Hemi Omni FPA8-1.6RL/1563 Directional FPA7-1.6V/1510 Directional Satellite/GPS integrated antennas for use with Thuraya satphone docking units and SM2500 module

The FPA15-1.6L/1535 panel antenna can be used to operate the ThurayaIP unit at its maximum data rate.

High gain directional antenna

This antenna has 22dBiC gain. Measuring 890x890x10mm, it replaces a 1.2m dish.

Remote antenna for Inmarsat BGAN system

This slim, directional antenna can be used with tripod mount. The antenna has 17dBiC gain, left and right circular polarisation and operates within -50° to $+50^{\circ}$ C and 95% Relative Humidity.

Data Collection Platforms and Weather Ships

Rugged, hemi-omni antenna withstands a hostile environment to provide meteorological data using a 402MHz satellite up-link. Photograph courtesy of the Met Office.

Nadir antenna


LPA7-1.6L-GPS/1459

Directional

For Surrey Satellite Technology's UK-DMC satellite this L-band antenna has high gain, 10° offset from bore-site and was designed to help avoid RF interference. Photograph courtesy of SSTL.


LPA7-1.6L/1405

Directional



HOA20159L-GPS/1548 Hemi Omni

7







FPA21-1.6R/1127

Security and Surveillance



mobile systems

Data and video streaming

and mobile antennas

decision-making

Long distance links



Directional antennas with narrow beams reduce the possibility of intercept

High gain sector antennas for point-to-

Optimised system performance by

ENG (Electronic News Gathering)

selection of transmit and receive, fixed

Data transmission for real-time, informed,

Antennas can be mounted on cameras for

Discreet designs for covert operations

Security

Small, discreet and robust, our antennas are used for covert and overt systems within security and surveillance applications around the world. For obvious reasons it is not possible to divulge these applications.

communications between staff, wherever they are, and central control is essential.

Our antennas are used within many types of applications including surveillance, unmanned vehicles, IED Countermeasures, video transmission, COFDM, PMR and Tetra systems.

- High speed data and video links between helicopter and base station for real time monitoring, long distance links
- ISM band

8

- Switch sector base stations for tracking and covert surveillance.
- Remote monitoring via CCTV, motion and perimeter protection, PIR, RF intruder detection and covert systems.
- Inter-communication between operators and command for protection of security patrols, control of traffic, visitor access, building entry and facility monitoring in docks, warehouses or airports.

Applications include mobile and fixed systems in metropolitan areas, rail stations, airports, sports arenas, shopping malls and other large building complexes



IED Countermeasures

Counter Terror

Surveillance COFDM

UAVs

Video Transmission

PMR and Tetra

Covert

Tagging

Telemetry

Directional antenna with right circular polarisation FPA16-3.4R/1658 3.35 to 3.45 GHz



Example Frequencies

0.9GHz	Cellular intercept
1.2 - 1.4GHz	Data and video links
1.394GHz ±5MHz	Video for security & CCTV
1.5GHz	Military telemetry
2.3-2.5GHz	Video links
2.42 - 2.48GHz	ISM band
3.6 - 4.0GHz	Grand Prix telemetry
4.4 - 4.8GHz	Helicopter links
10.0GHz	Secure comms link

SA9-120-1.3V/1560 Sector 1.15-1.45GHz

OA-1.5V1630 UWB Omni 1.00-2.00GHz HDA-1.3V/1488 compact Directional antenna for body worn systems 1.26-1.40GHz



Practical, efficient and cohesive



Security and Surveillance

Sports stadia

Airports Rail Stations

Networks

Stadia

Vehicles

Helicopters

Ground Stations

Underground Train

Government Buildings

Military Compounds

Perimeter Monitoring



Front line, video surveillance utilising helmet mounted antennas



Multi Sector Antenna for COFDM

A miniature Multi Sector antenna in the 2.0-2.7GHz band is available specifically for use with COFDM (Coded Orthogonal Frequency Division Multiplexed) radios.

COFDM provides significant benefits over conventional analogue microwave transmissions, especially in high multi-path environments such as dense urban areas. It is possible to virtually eliminate Fade even in Non Line of Sight (NLOS) situations, through the use of spatial antenna diversity schemes.

For this reason COFDM systems are being used for National Security, Police and Military

applications where it is vital that integrity of video and data links is maintained under the most imposing situations.

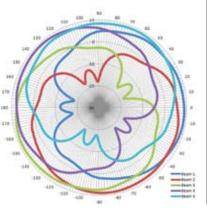
Model MSA6-2.4V/1795 has 6 antennas and is contained within a rugged housing which is only 6.5 inches diameter (155mm) x 12 inches tall (300mm).

Five of the antennas are sector antennas, each of which has up to 9dBi peak gain and azimuth beamwidths of 120°. They provide a very high level of overlap so that the COFDM radio can practically use 3-4 sectors worth of data at any time for recombination, ensuring that even very localized transient fading (especially associated with use in mobile applications) is eliminated.

The Multi Sector antenna contains a sixth antenna which is up-looking to provide complete hemispherical coverage. This increases the practical applications and maximizes operational flexibility for the antenna for rapid deployment as well as temporary and fixed installations.



Azimuth patterns showing 9dBi peak gain, 120° beamwidth and high level of overlap for the five sector antennas



Front line video surveillance

Body worn camera and helmet mounted antenna system - full scale public order training exercise by Kent Police using equipment developed by Reveal Media and Cobham Surveillance



High gain, circular polarised omni antenna in the 2.4GHz band, alleviates the need for expensive airborne tracking systems. They can be mounted in (or on) vehicles for mobile WLAN





6-way, circular polarised, switch sector antenna used to track and receive video and telemetry from helicopters over London

XPO2V-500-1300/1351 extended performance omni antenna and IED CM 0.50-1.30GHz EVD2-1.5V/1646 vertically polarised omni antenna for mounting on UAV 1.40-1.525GHz Vertically polarised omnis, 184x32mm Ø, for L-band, S-band and C-band



Commercial





Electronic News Gathering (ENG) COFDM

A range of transmit antennas can be mounted on to a video camera, as well as being used for digital and video uplinks from ground station or mobile vehicle to helicopter.

Photo from P4 Productions

These robust, small, discreet antennas makes them ideal for outside broadcast applications in the most demanding of locations such as on safari or mountaineering.

Video communications are now an essential part of many sporting activities so these light weight, small antennas are ideal.

Cellular

Multihand

DAS

Our antennas are used as microcell base stations in dense RF locations and for GSM based data communications systems.

There are single band antennas, plus dual and tri-band antennas for GSM900, GSM1800, PCS1900 and 3G. Ultra wideband antennas cover these frequencies as well as WiFi hotspots and WLAN for Distributed Antenna Systems (DAS).

This wide range of antennas includes sector base stations, omnidirectional and directional panel antennas with a variety of gain, polarisation and beam patterns.

PMR and TETRA

Antennas have been designed to cover PMR and Tetra bands. Installations include discreet locations in the prestigious St Pancras International railway station and London Heathrow Airport Terminals.



Discreet appearance

In each case designs had to conform to strict RF specifications while meeting architect approval and fitting within demanding structures



RFID

Zonal Coverage Portal Coverage Covert

Road Tolling

This range of omni and directional RFID antennas covers the 433MHz and 868MHz, and 915MHz and 2.5GHz bands for non-European installations.



RFID road tolling

WLAN

Directional Omni Dual Band

WLAN omni-directional. directional and sector antennas are available in 2.4GHz, 2.5GHz and 5.8GHz frequency bands. Dual band antennas allow simple upgrade paths between protocols. Dual slant 45° polarisation antennas provide



Cargo monitoring at Port of Felixstowe

diversity for all applications. Multiple antennas can be designed to be housed in a single radome to aid architectural approval. Used for metropolitan and rural WiFi networks, point-to-point and point-tomultipoint and COFDM systems.

WiMAX and LTE

Base Station. Subscriber, MIMO

The VECTOR range of antennas meets demanding RF specifications required for the WiMAX, LTE, WLAN and WiFi, offering flexible antenna solutions across a range of frequency bands.

The VECTOR range consists of sector antennas (60°, 90° and 120° azimuth coverage), high gain directional antennas and omni antennas (2 to 11dBi gain).

All antennas are available with vertical polarisation, however base station sector antennas can be supplied with horizontal, dual polar or ±45° polarisation.



Brochure available for Vector antennas for WiMAX and ITE



Engineering, Technology and Testing

Spherical Near-field Test Range

Measurement Capabilities

Frequency Range	0.4 to 40 GHz
Max Antenna Dimension	1.5m
Max Antenna Mass	5 kg
Max Antenna Directivity	40dBi
Measurement Method	Multi-frequency spherical near-field
Measurement Platform	PNA-X network analyser
Measurement Time	Depending on antenna specification and frequency

Data Extraction Capabilities

Far-field gain over full 3D surface Far-field axial ratio over full 3D surface

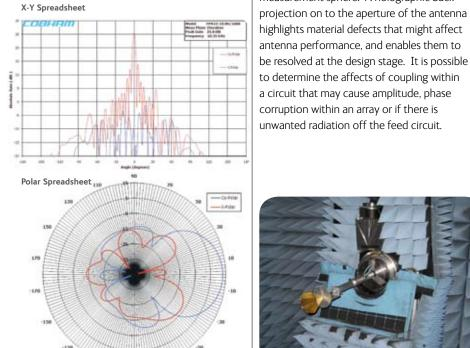
Far-field phase over full 3D surface

Performance data in Cartesian or polar formats

Text files of performance over full 3D surface

Holographic back projection to antenna surface

Near-field raw data



The on-site spherical near-field test range is

customers.

at any angle.

an example of our commitment to enhancing

development facilities and technical support to

This facility provides radiation pattern data to

verify specifications and to ensure compliance

direction, in any polarisation, circular or linear,

Operating within 0.4GHz to 40GHz, it has a

Testing times depend on antenna size in

frequencies. Gain measurements can be

An additional benefit of the spherical near

projections on to a given plane within the

measurement sphere. A holographic back

field test facility is the ability to perform back

projection on to the aperture of the antenna

antenna performance, and enables them to

provided as well as directivity.

dynamic range performance down to 800MHz.

wavelengths and the number of measurement

with stringent radiation pattern envelopes

where necessary. The far field radiation pattern of the antenna can be calculated in any

Environmental Testing Capabilities

Vibration

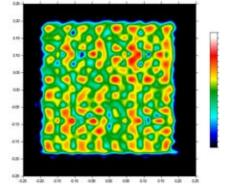
•

•

•

- Shock gravity
- Bounce •
- Bench handling impact •
- Life testing •
- Centrifugal
- Seismic
- Temperature .
- Humidity •
- Altitude
- Ingress •
- Sand and dust •
- Salt corrosion
- Susceptibility to fluids •

Hologram Amplitude of 1688-03.NSI



3D image of antenna far field radiation pattern







OTHER BROCHURES



Antenna Catalogue



Link16



Ground Control



Unmanned Systems

Antenna Testing

A A MONORAGE



IED Countermeasures



WiMAX and LTE



C-Band



Radar Systems

Cobham Antenna Systems, Microwave Antennas

- M: Cobham Antenna Systems, Microwave Antennas Lambda House, Cheveley, Newmarket, Suffolk CB8 9RG, UK +44 (0)1638 732177 Т·
- F: +44 (0)1638 731999
- E: antennasystems.ma@cobham.com

European Antennas Limited trading as Cobham Antenna Systems, Microwave Antennas Cobham Antenna Systems, Microwave Antennas Capability, Issue 1 2010-08

©European Antennas Limited

European Antennas Limited has a policy of continuous development and stress that the information provided is a guide only and does not constitute an offer or contract or part thereof.



www.cobham.com/antennasystems/newmarket

Whilst every effort is made to ensure the accuracy of the information contained in this brochure, no responsibility can be accepted for any errors or omissions. All photography is copyright and is used with thanks to the respective owners.