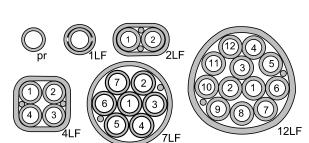


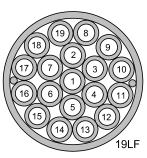
Issue K 29th November 2018 Page 1 of 2

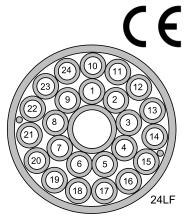
Fibre Flow Tibre Flow

Low Fire Hazard bundles

EN61386-22 - 1, 2, 2, 0 for Construction Products Regulation







GENERIC PRODUCT DESCRIPTION:

Assemblies of LFH microducts (m/d) as specification MHT 381 (5/3.5), each with low friction performance for fibre blowing. Each assembly is surrounded with a sheath of LFH material, giving excellent performance in a fire scenario: They are a) Low flammability b) Low smoke c) Low acid/fume

d) Halogen-free. These lightweight, metal-free, flexible products are intended for indoor installation, and may be pulled into suitable indoor ducts using low tensions (listed). They are not for direct burial or aerial use.

APPROPRIATE FIBRE TYPES:

Any suitable sized Emtelle fibre unit: The 5/3.5mm microduct bundles will accommodate all FU counts: 2FU, 4FU, 8FU and 12FU.

GENERIC DETAILS: MICRODUCTS (20°C):

Primary m/d outer diameter, nominal	mm	5.0
Primary m/d inner diameter, nominal	mm	3.5
Diameter of centre m/d in 24-way, nom	mm	10
Min bend radius of primary m/d**	mm	50
Mass of primary m/d	g/m	15
Max pull force of primary m/d	N	60

NB: ** This radius relates to the microduct capability only, and does not indicate a suitable radius for blowing FU.

- 1. Microduct sizes are compatible with designated connectors
- 2. Max air pressure for blowing, all microducts: 10bar.
- 3. Max blowing temperature 40°C
- 4. Operating temperature (not blowing): -20°C to +60°C
- 5. Storage temperature: -25°C to +65°C
- 6. Storage of bundles and unprotected m/ds: Indoors and well shielded from daylight

LFH MICRODUCTS AND SHEATH:

- 1. Extruded from 100% virgin compound with these characteristics:
- 2. Tensile strength 11.5MPa, 102% retention after 7d at 110°C IEC60811-501
- 3. Elongation at break 155%, 94% retention after 7 days at 110°C
- 4. Cold elongation at -25°C minimum 43%
- 5. No halogen content (chlorine, bromine, fluorine)
- 6. Oxygen Index (LOI) 40%

PRODUCT-SPECIFIC DETAILS:

This document is intended as a guide only. Whilst the information it contains is believed to be correct, Emtelle can take no responsibility for actions taken based on the information contained in this document. Emtelle reserves the right to make changes to this document without notice. All sales of product are subject to Emtelle's terms and conditions of sale only, which can be found on Emtelle's website.

This document is protected by copyright (c) Emtelle UK Limited [2015]. The products depicted are protected by intellectual property rights. Any unauthorized copyring of

This document is protected by copyright (c) Emtelle UK Limited [2015]. The products depicted are protected by intellectual property rights. Any unauthorized copying of this document or of our products is prohibited and Emtelle UK Limited will take action to prevent any infringement of its rights and to claim damages for the loss that it suffers.

www.emtelle.com



Issue K 29th November 2018 Page 2 of 2

		5/3.5 m/ds		
	OD	Mass	Min	Max*
	nom	nom	Bend	Pull
type	mm	g/m	Rad	force
			mm	Ν
1LF	7.2	45	100	150
2LF	7.2/12.2	80	150	250
4LF	12.2/14.3	127	150 400	
7LF	17.2	190	220	600
12LF	22.9	310	300	950
19LF	26.9	438	350	1300
24LF	32.5	591	500	1800

^{*} After applying pulling tensions, allow time for the pulled product to relax. See Installation manual.

MICRODUCT AND ASSEMBLY TESTS:

Mechanical

1.	Crush test:	test method IEC 60794-1-2-E3:	Procedure to IEC 60794-5
2.	Impact test:	test method IEC 60794-1-2-E4:	Procedure to IEC 60794-5
3.	Kink test:	test method IEC 60794-1-2-E10:	Procedure to IEC 60794-5
4.	Flexibility test:	test method IEC 60794-1-2-E11:	Procedure to IEC 60794-5
5.	Tensile test	test method IEC 60794-1-2-E1:	Procedure to IEC 60794-5
6.	EN61386-22	Conduit systems for cable managemer	nt. Particular requirements.
	Pliable conduit systems	S.	

Fire

EN50575:2014: Power, control and communication cables – Cables for general applications in construction works subject to reaction to fire requirements.

7. Heat Release: test method EN 503998. Vertical Burn test method IEC 60332-1

9. Corrosive gas Emission test method BS EN 60754-2:201410. Smoke Emission test method BS EN 61034-2:2005

EN13501-6:2014 Fire classification of construction products and building elements.

For further details of tests 7-10 see BRE Global reports P104087-1000-

This document is intended as a guide only. Whilst the information it contains is believed to be correct, Emtelle can take no responsibility for actions taken based on the information contained in this document. Emtelle reserves the right to make changes to this document without notice. All sales of product are subject to Emtelle's terms and conditions of sale only, which can be found on Emtelle's website.

This document is protected by copyright (c) Emtelle UK Limited [2015]. The products depicted are protected by intellectual property rights. Any unauthorized copyring of

This document is protected by copyright (c) Emtelle UK Limited [2015]. The products depicted are protected by intellectual property rights. Any unauthorized copying of this document or of our products is prohibited and Emtelle UK Limited will take action to prevent any infringement of its rights and to claim damages for the loss that it suffers.

www.emtelle.com

Note 1: Diameters and thicknesses are measured to the nearest 0.1mm.

Note 2: 'nominal' data is based on middle-spec, and is for information only, not for inspection purposes.

Note 3: Sketches are for information purposes only, and should not be used for inspection.

Note 4: When interpreting performance data and installing m/ds, bundles, or fibre units, it is assumed that the user has been trained by Emtelle.

Note 5: Users must establish the suitability of these products for their own applications.